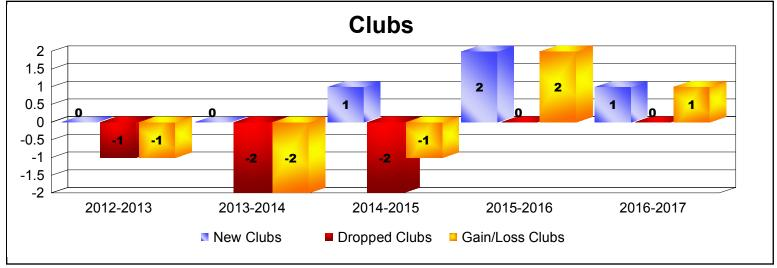
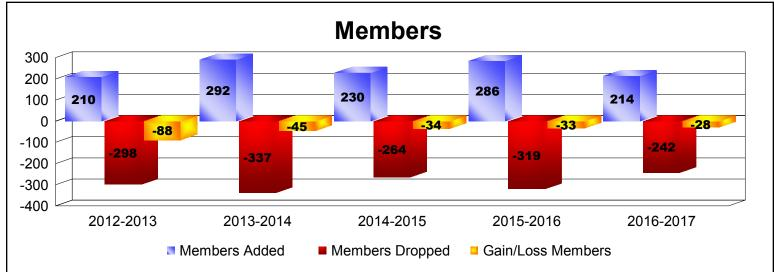
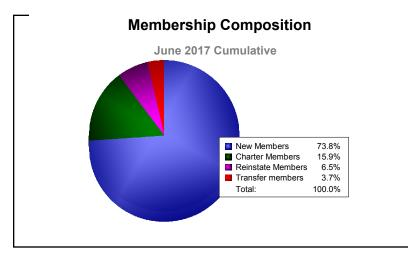
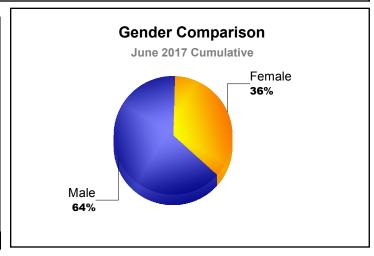
District 5M 9 As of June 2017 Cumulative

Year	New Clubs	Dropped Clubs	Gain/ Loss Clubs	New Members	Charter Members	Reinstate Members	Transfer Members	Total Member Added	Total Members Dropped	Gain/ Loss Members
2012-2013	0	-1	-1	184	0	12	14	210	-298	-88
2013-2014	0	-2	-2	219	15	11	47	292	-337	-45
2014-2015	1	-2	-1	175	28	17	10	230	-264	-34
2015-2016	2	0	2	209	53	9	15	286	-319	-33
2016-2017	1	0	1	158	34	14	8	214	-242	-28
Average	1	-1	0	189	26	13	19	246	-292	-46









MBR0065 Page 1 of 1 7/21/2017 12:48:14PM